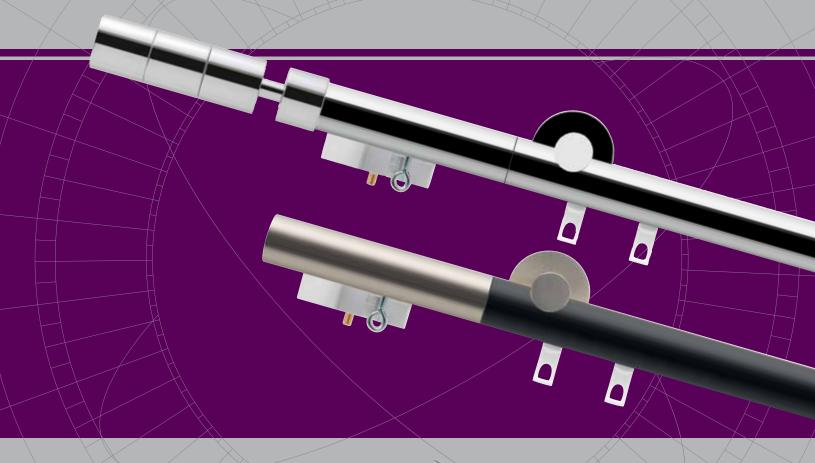
BÜSCHE

A BEAUTIFUL, STRONG MOTORIZED RAIL SYSTEM . . .





FOREST DRAPERY HARDWARE

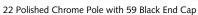


1 1/8" MOTORIZED DECORATIVE METAL RAIL SETS Recommended maximum weight is 4 lbs. per foot.












Polished Chrome Satin Nickel

B809-28-XXMotorized Decorative Metal Rail, 19'7" \$38.56/ft.



29 Satin Nickel Pole with Riva Finial

ASSEMBLED SYSTEMS INCLUDE:

- Rail cut to your specified width
- Motor, RF receiver (internal on Eco-Shuttle), power supply, and RF remote
- Single Brackets 0'-5'=2 brackets; 6"-10'=3 brackets; 11'-15' = 4 brackets; 16'-20' = 5 brackets
- Carriers & Masters
- Please order finials separately
- Additional options are available












COMPONENTS



B3356-XX Riva Finial



B129328-XX



B690-XX Pescara Finial



B3362-XX Alassio Finial



B650-XX Verona Finial




B610-XX Napoli Finial

Allesandria Finial



B660-XX Roma Finial



B315-28-XX Largo Finial



B3389-100 Ardea Finial use with socket, B3389/1-XX



B3389/1-XX Socket for Ardea Finial



B11670-120-XX Single Bracket



B11672-220-XX Double Bracket



B11873-50-XX Ceiling Bracket



B11873-15-XX Ceiling Bracket. 5/8" Extension



B11592-00 Flush Ceiling Bracket No finials needed



B11682-XX Recess Bracket with Return Pulley



B11679-L-XX Left Motor Pulley



B11679-R-XX Right Motor Pulley



B11683-L-XX Left Return Pulley



B11683-R-XX Right Return Pulley



9012-25 5105501000 Transport Belt Kevlar reinforced



52512-25 5103011500 Transport Belt Connector Connects belt to master



52008-25 2510101000 Slim Line Contract Klick shape helps pleats hang straight



Two-Piece Connected Snap Carrier w/ Square Base in plastic sleeves use w/ 4 1/4" snap tape 2114-25 60% fullness, 25/8" OC **2111-25** 80% fullness, 2 3/8" 0C 2112-25 100% fullness, 2 1/8" OC 2115-25 120% fullness, 17/8" OC



52508-25 Overlap Right 52509-25 Underlap Left Belt Master Carrier



52508-25a Overlap Right 52509-25a Underlap Left Belt Master Carrier w/ Snaps



52409-25 Left 52410-25 Right Butt Master w/3 snaps



52927-25 5231000000 Forest Shuttle Motor 24 volt DC



052939-25 5232000000 Forest Eco-Shuttle Motor 24 volt DC



52934-25 24 Volt Power Supply w/ 16' power cord



52928-25 5201002001 24 v Power Supply w/7'6" power cord



52932-25 5201001362 RF Multi Receiver



5201001460 RF Multi Remote 15 channel w/ holder, includes battery



52933-25 5201001470 RF Wireless Wall Switch 2 channel, includes battery



52930-25 5201001360 RF Multi Receiver and Wall Switch, includes 18" cable



FOREST MOTORIZED TRACK SYSTEM

Touch Impulse Technology opens or closes drapes with a gentle pull. Integrated emergency control insures manual operation of the drapery in case of power failure. The Shuttle modular motor allows for various control options including RF, wall switch, infrared, building/hotel automation, serial communication, Z-Wave, etc. The Eco Shuttle comes standard with RF control.



51319-25 5101001580

19' aluminum extrusion, white, powder coated, lubricated FS track

Assembled System includes power supply, RF receiver, and RF remote. Crating and freight are additional.









COMPARISON CHART

	Forest	Forest
	Shuttle	Eco-Shuttle
DIMENSIONS	Motor: 2.76" x 1.97" x 9.25" / Receiver 1.97" x 4.33" x 1.18"	Motor: 2.76" x 1.97" x 7.5" / Receiver Internal
MOUNTING	Wall or Ceiling; Can be spliced	Wall or Ceiling; Can be spliced
MAXIMUM WEIGHT	160 lbs per motor / 120 lbs per motor with curved track	100 lbs per motor / 90 lbs per motor with curved track
TRAVEL SPEED	5.5" per second standard / 7" per second maximum	5.5" per second standard / 7" per second maximum
RECEIVER	External	Internal
TOUCH IMPULSE TECHNOLOGY	✓	✓
EMERGENCY CONTROL	V	V
RF COMMUNICATION STANDARD	J	✓
Z-WAVE COMMUNICATION AVAILABLE	J	
AUTOMATION SYSTEM COMPATIBLE	✓	w/ dry contacts ✓





FOREST MOTORIZED SYSTEM COMPONENTS



52927-25 5231000000Forest Shuttle Motor 24 volt DC



052939-25 5232000000 Forest Eco-Shuttle Motor 24 volt DC



5103011500Transport Belt Connector Connects belt to master



52903-25 5103011000 Motor Pulley Connects motor to track



52910-25 5103011100 Return Pulley



52934-25 5201002003 24 v Power Supply w/16′ power cord \$112.63 ea. 1/box 52928-25 5201002001 24 v Power Supply

w/7'6" power cord



52008-25 2510101000 Slim Line Contract Klick draperies hang to conceal track



incononona del

5105501000

Transport Belt

Kevlar reinforced

9012-25

52004-25 Low Profile Ball Bearing Carrier



Two-Piece Connected Snap w/ Square Base in plastic sleeve; use with 4 1/4" snap tape 2114-25 60% fullness, 2 5/8" 0C 2111-25 80% fullness, 2 3/8" 0C 2112-25 100% fullness, 2 1/8" 0C 2115-25 120% fullness, 1 7/8" 0C



52508-25 Overlap Right **52509-25** Underlap Left Belt Master Carrier



52508-25a Overlap Right **52509-25a** Underlap Left Belt Master Carrier w/ Snap



2552-25 9500000010 6" Extension Arm for Master Use w/ two one way draws



3003-25 HD Ceiling Bracket w/ Smart Klick



53202-25 3" Smart Klick Wall Bracket w/ Wide Base adjusts 3"-4 1/2"



53206-256" Smart Klick Double
Wall Bracket w/ Wide Base
adjusts 2 1/2" - 4" & 6"-7 1/2"



3903-25 2518401000Track Connector includes Key **3904-00**



52932-25 5201001362RF Multi Receiver



52931-25 5201001460 RF Multi Remote 15 channel w/ holder Includes battery



52933-25 5201001470RF Wireless Wall Switch 2 channel
Includes battery



52930-25 5201001360 RF Multi Receiver and Wall Switch Includes 18" cable







The Forest Shuttle is compatible with many Building Automation and Communication systems. Forest Shuttle and Eco Shuttle have the only 10-year warranty on the market!